
Make Your Own Bubbles and Bubble Wands



Bubble Solution


1 cup water
2 tablespoons light karo
syrup or 2 tablespoons
glycerin
4 tablespoons dishwashing
liquid

Mix together and have fun!

Homemade Colored Bubbles 1 cup granulated soap or soap powder 1 quart warm water

1 quart warm water Liquid food coloring Plastic straws Small juice cans

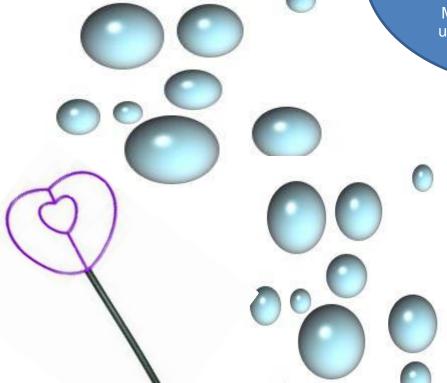
Dissolve soap in warm water. Stir in food coloring until desired color is attained. Give each child a can about 1/3 full of mix and a plastic straw to blow the bubbles



Fancy Homemade Bubbles

1 cup water
2 tablespoons liquid detergent
1 tablespoon glycerin
1 teaspoon sugar

Mix all ingredients together until sugar dissolves. Enjoy!



Wire hangers can be manipulated (by a safety-focused adult, of course) into a variety of shapes and sizes. Just use pliers to straighten the wire first. Then bend a large loop at one end leaving room for a handle. Close the loop off by wrapping a bit of the end around the handle.

You can also make them with pipe cleaners!